2021-22 Texas Academic Performance Report (TAPR)

District Name: GALENA PARK ISD

Campus Name: GALENA PARK EL

Campus Number: 101910104

2022 Accountability Rating: A

Distinction Designations:

Academic Achievement in Science

Top 25 Percent: Comparative Closing the Gaps

This page is intentionally blank.

Texas Education Agency 2021-22 STAAR Performance (TAPR) GALENA PARK EL (101910104) - GALENA PARK ISD - HARRIS COUNTY

School Year	State	District	Campus	African American	Hispanic	White	American Indian	Asian				

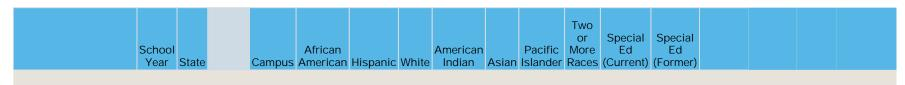
Texas Education Agency 2021-22 STAAR Performance (TAPR) GALENA PARK EL (101910104) - GALENA PARK ISD - HARRIS COUNTY

School Year	State	District	Campus	African American	Hispanic	White	American Indian	Asian	Pacific Islander	Two or More Races	Special Ed (Current)	Special Ed (Former)	Continu- ously Enrolled	Non- Continu- ously Enrolled	Econ Disadv	



Texas Education Agency 2021-22 Progress (TAPR) GALENA PARK EL (101910104) - GALENA PARK ISD - HARRIS COUNTY

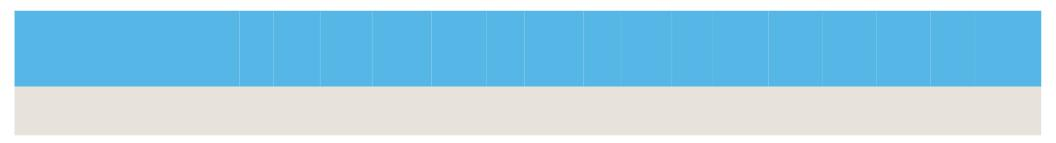
Due to the cancellation of spring 2020 STAAR, 2022 and 2019 progress data are shown.



Texas Education Agency 2021-22 Bilingual Education/English as a Second Language (Current EB Students/EL) (TAPR) GALENA PARK EL (101910104) - GALENA PARK ISD - HARRIS COUNTY

Due to the cancellation of spring 2020 STAAR, 2022 and 2019 School progress and STAAR progress measure data are shown.





Texas Education Agency 2021-22 STAAR Participation (TAPR) GALENA PARK EL (101910104) - GALENA PARK ISD - HARRIS COUNTY

	State	District	Campus	African American	Hispanic	American Indian	Pacific Islander	Ed	Ed	Continu- ously Enrolled	ously	Econ	(Current & Monitored)
ot Included in Accountability: Other xclusions	0%	0%	1%	0%									

Texas Education Agency 2021-22 Attendance, Graduation, and Dropout Rates (TAPR) GALENA PARK EL (101910104) - GALENA PARK ISD - HARRIS COUNTY

African State District Campus American Hispanic White	



Texas Education Agency 2021-22 Graduation Profile (TAPR) GALENA PARK EL (101910104) - GALENA PARK ISD - HARRIS COUNTY

Graduates (2020-21 Annual Graduates By Ethnicity:	uates) -	-	1,680	358,842
	-	-	1,680	358.842
By Ethnicity:				
African American	-	-	301	44,018
Hispanic	-	-	1,296	183,306
White	-	-	52	103,898
American Indian	-	-	5	1,195
Asian	-	-	18	18,030
Pacific Islander	-	-	0	553
Two or More Races	-	-	8	7,842


Texas Education Agency 2021-22 College, Career, and Military Readiness (CCMR) (TAPR) GALENA PARK EL (101910104) - GALENA PARK ISD - HARRIS COUNTY

There is no data for this campus.

Texas Education Agency 2021-22 Other Postsecondary Indicators (TAPR) GALENA PARK EL (101910104) - GALENA PARK ISD - HARRIS COUNTY

There is no data for this campus.

Texas Education Agency 2021-22 Student Information (TAPR) GALENA PARK EL (101910104) - GALENA PARK ISD - HARRIS COUNTY



Texas Education Agency 2021-22 Student Information (TAPR) GALENA PARK EL (101910104) - GALENA PARK ISD - HARRIS COUNTY

		Mem	bership			Enro	ollment		
	Ca	mpus			Car	npus			
Student Information	Count	Percent	District	State	Count	Percent	District	State	
Students w/ Disciplinary Placements (2020-21)	0	0.0%	0.3%	0.6%					
Students w/ Dyslexia	7	1.2%	2.5%	5.0%	7	1.2%	2.5%	5.0%	
Foster Care	2	0.4%	0.1%	0.3%	2	0.3%	0.1%	0.3%	
Homeless	2	0.4%	0.9%	1.1%	2	0.3%	0.9%	1.1%	
Immigrant	18	3.2%	2.6%	2.0%	18	3.1%	2.6%	2.0%	
Migrant	0	0.0%	0.2%	0.3%	0	0.0%	0.2%	0.3%	
Title I	570	100.0%	100.0%	64.3%	574	students	1999-Ben	aviofal Dis	abilities
Military Connected	1	0.2%	0.4%	3.3%	1				with Behavioral Disabilit
At-Risk	469	82.3%	74.2%	53.5%	469	81.7%	74.1%		with Behavioral Disabilit
Students by Instructional Program:									
Bilingual/ESL Education	286	50.2%	39.0%	21.9%	286	49.8%	39.0%	21.8%	
Gifted and Talented Education	40	7.0%	6.7%	8.0%	40	7.0%	6.7%	8.0%	
Special Education	77	13.5%	11.1%	11.6%	81	14.1%	11.2%	11.7%	
Students with Disabilities by Type of Primary Disab	oility:								
Total Students with Disabilities	77								
By Type of Primary Disability Students with Intellectual Disabilities	27	35.1%	50.4%	43.0%					
Students with Physical Disabilities	22	28.6%	14.7%	20.8%					
Students with Autism	20	26.0%	13.7%	14.7%					
Students with Behavioral Disabilities	**	**	19.3%	20.0%					
Students with Non-Categorical Early Childhood	*	*	1.9%	1.5%					
Mobility (2020-21):									
Total Mobile Students	30	6.6%	10.8%	13.6%					
By Ethnicity: African American	2	0.4%	2.2%	2.5%					
Hispanic	26	5.7%	7.8%	6.6%					
White	2	0.4%	0.6%	3.5%					
American Indian	0	0.0%	0.0%	0.1%					
Asian	0	0.0%	0.1%	0.3%					
Pacific Islander	0	0.0%	0.0%						

Texas Education Agency 2021-22 Staff Information (TAPR) GALENA PARK EL (101910104) - GALENA PARK ISD - HARRIS COUNTY

	Campus	S		
Staff Information	Count/Average	Percent	District	State
Total Staff	56.0	100.0%	100.0%	100.0%
Professional Staff:	48.2	86.0%	60.5%	64.1%
Teachers	37.2	66.4%	43.4%	49.3%
Professional Support	9.0	16.1%	12.6%	10.7%
Campus Administration (School Leadership)	2.0	3.6%	2.8%	2.9%
Educational Aides:	7.8	14.0%	7.9%	11.1%
Librarians and Counselors (Headcount):				
Full-time Librarians	0.0	n/a	19.0	4,194.0
Part-time Librarians	0.0	n/a	2.0	607.0
Full-time Counselors	1.0	n/a	49.0	13,550.0
Part-time Counselors	0.0	n/a	0.0	1,176.0
Total Minority Staff:	41.3	73.7%	80.0%	52.1%
Teachers by Ethnicity:				
African American	1.0	2.7%	30.7%	11.2%
Hispanic	23.5	63.1%	40.1%	28.9%
White	12 7	34.2%	22.9%	56.4%
American Indian	0.0	0.0%	0.3%	0.3%
Asian				

Т

Texas Education Agency 2021-22 Staff Information (TAPR) GALENA PARK EL (101910104) - GALENA PARK ISD - HARRIS COUNTY

	Cam	npus		
Program Information	Count	Percent	District	State
Special Education	1.8	4.8%	8.2%	9.6%
Other	0.0	0.0%	1.1%	3.5%

- Indicates there are no students in the group.

* Indicates results are masked due to small numbers to protect student confidentiality.

** When only one student disability or assessment group is masked, then the second smallest student disability or assessment group is masked regardless of size.

n/a Indicates data reporting is not applicable for this group.

? Indicates that the data for this item were statistically improbable or were reported outside a reasonable range.

Link to: PEIMS Financial Standard Reports 2020-21 Financial Actual Report

(To open link in a new window, press the "Ctrl" key and click on the link.)